# **TC and CG Terminal Circuit**

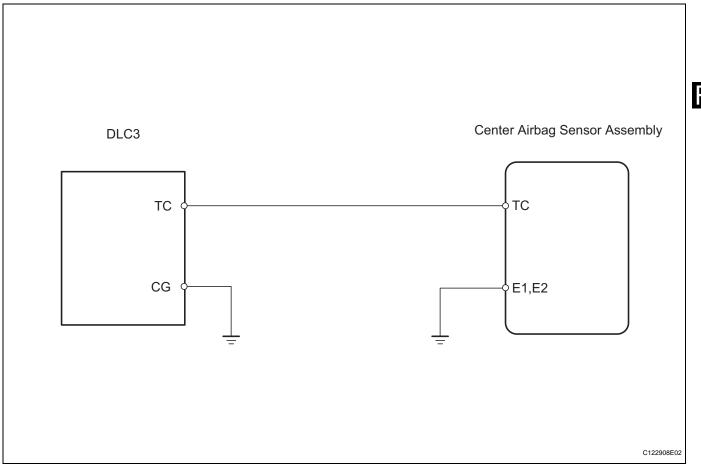
### DESCRIPTION

DTC output mode is set by connecting terminals TC and CG of the DLC3. The stored DTCs are indicated by the blinking patterns of the SRS warning light.

## WIRING DIAGRAM

HINT:

When all the warning lights continue blinking, a ground short in the wiring of terminal TC of the DLC3 is suspected.

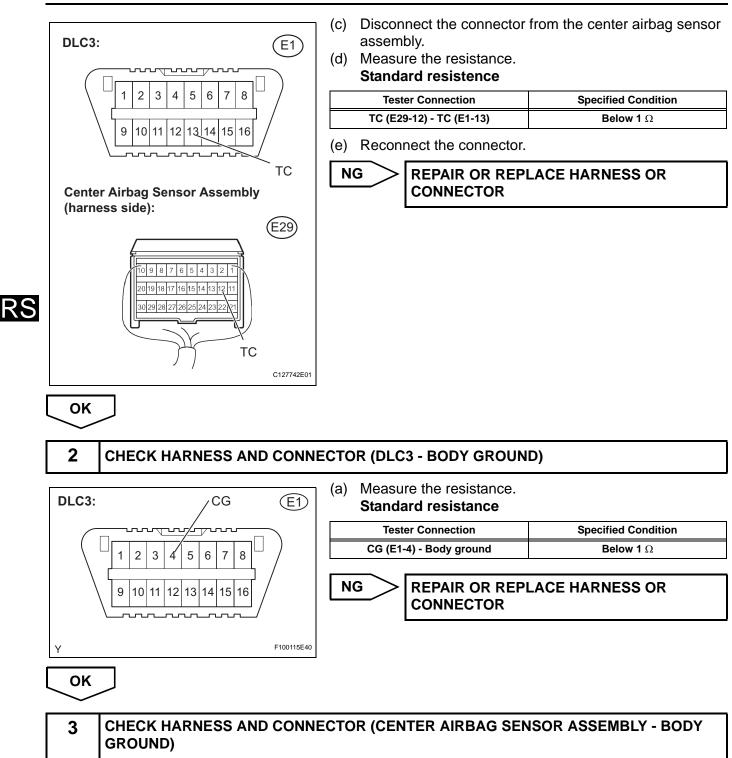


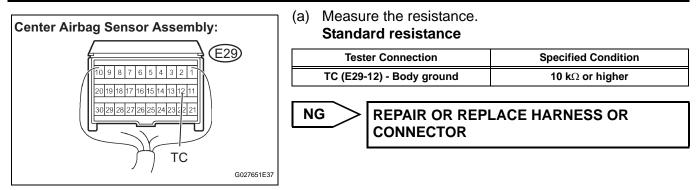
## **INSPECTION PROCEDURE**

(a) Turn the ignition switch off.

(b) Disconnect the negative (-) terminal cable from the battery, and wait for at least 90 seconds.

RS





ОК

### **REPLACE CENTER AIRBAG SENSOR ASSEMBLY**

RS